

**Orange County** 

November 2024

Existing SFR Sales Existing SFR Median Price Existing SFR
Median
Price/Sq. Ft.

Existing SFR
Median
Sales-to-List
Ratio (%)

**Snapshot** 



971

\$1,350,0...

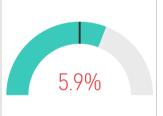
\$702.79

100.0%

YoY % Chg.



8.9%

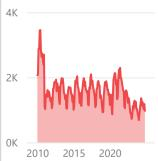




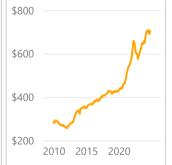


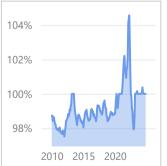
**Trends** 











**Definitions** 



Existing SFR Sales: Closed

transactions of properties listed on various MLSs across the state during the current month for the selected geography and property characteristics.

## **Existing SFR Median Price:**

Median price of all closed sales listed on MLSs across the state during the current month for the selected geography and property characteristics.

## Existing SFR Med. Price/Sq. Ft.:

Median price per square foot of all closed sales listed on MLSs during the current month for the selected geography and property characteristics. Existing SFR Med. Sales-to-List
Ratio (%): Gap between selling







**City of Irvine** 

November 2024

Existing SFR Sales

Existing SFR Median Price Existing SFR
Median
Price/Sq. Ft.

Existing SFR
Median
Sales-to-List
Ratio (%)

Snapshot



61

\$1,800K

\$878

99.6%

YoY % Chg.



-16.4%

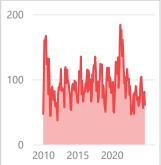


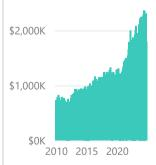


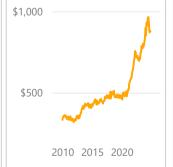


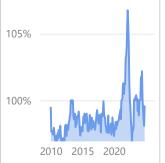
**Trends** 











**Definitions** 



Existing SFR Sales: Closed

transactions of properties listed on various MLSs across the state during the current month for the selected geography and property characteristics.

## **Existing SFR Median Price:**

Median price of all closed sales listed on MLSs across the state during the current month for the selected geography and property characteristics.

## Existing SFR Med. Price/Sq. Ft.:

Median price per square foot of all closed sales listed on MLSs during the current month for the selected geography and property characteristics. Existing SFR Med. Sales-to-List







**City of Mission Viejo** 

November 2024 ∨

Existing SFR Sales

Existing SFR Median Price Existing SFR
Median
Price/Sq. Ft.

Existing SFR
Median
Sales-to-List
Ratio (%)

Snapshot



65

\$1,250K

\$652

100.0%

YoY % Chg.



18.2%

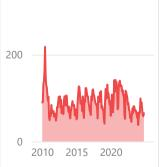


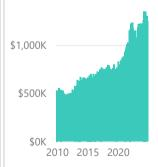
5.7%

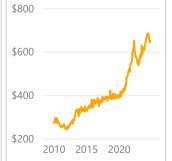


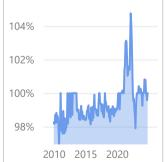
Trends











**Definitions** 



Existing SFR Sales: Closed

transactions of properties listed on various MLSs across the state during the current month for the selected geography and property characteristics.

## **Existing SFR Median Price:**

Median price of all closed sales listed on MLSs across the state during the current month for the selected geography and property characteristics.

## Existing SFR Med. Price/Sq. Ft.:

Median price per square foot of all closed sales listed on MLSs during the current month for the selected geography and property characteristics. Existing SFR Med. Sales-to-List







# City of Rancho Santa Margarita

November 2024

Existing SFR Sales

Existing SFR Median Price Existing SFR
Median
Price/Sq. Ft.

Existing SFR
Median
Sales-to-List
Ratio (%)

Snapshot



13

\$1,415K

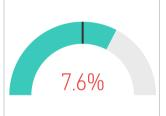
\$624

99.0%

YoY % Chg.



-7.1%

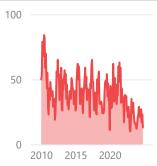


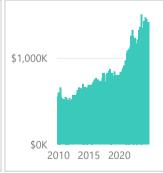




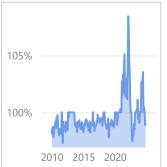
**Trends** 











Definitions



Existing SFR Sales: Closed

transactions of properties listed on various MLSs across the state during the current month for the selected geography and property characteristics.

# Existing SFR Median Price:

Median price of all closed sales listed on MLSs across the state during the current month for the selected geography and property characteristics.

## Existing SFR Med. Price/Sq. Ft.:

Median price per square foot of all closed sales listed on MLSs during the current month for the selected geography and property characteristics. Existing SFR Med. Sales-to-List
Ratio (%): Gap between selling